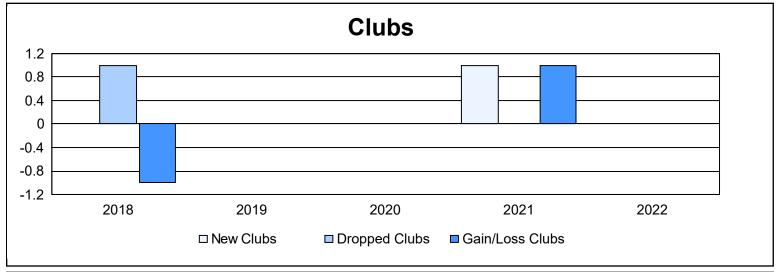
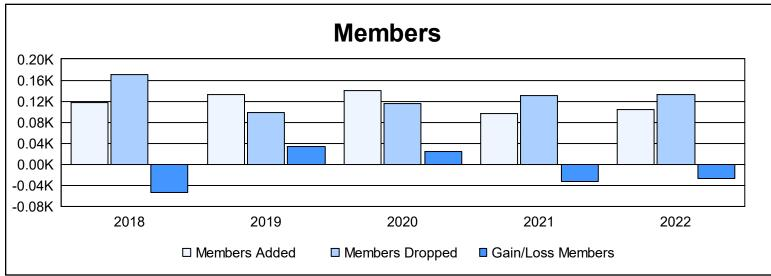
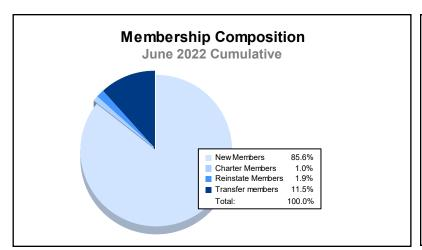
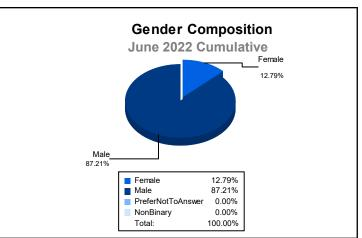
District 114 W As of June 2022 Cumulative

Year	New Clubs	Dropped Clubs	Gain/ Loss Clubs	New Members	Charter Members	Reinstate Members	Transfer Members	Total Member Added	Total Members Dropped	Gain/ Loss Members
2017-2018	0	1	-1	104	0	2	12	118	171	-53
2018-2019	0	0	0	126	0	1	5	132	99	33
2019-2020	0	0	0	124	3	4	9	140	115	25
2020-2021	1	0	1	73	23	1	0	97	130	-33
2021-2022	0	0	0	89	1	2	12	104	132	-28
Average	0	0	0	103	5	2	8	118	129	-11









MBR0065 Page 2 of 2 10/11/2022 7:46:28AM